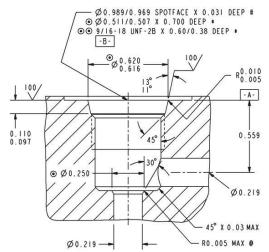
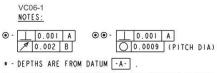
Series 06 Cartridge Cavities Saturday, August 11, 2007 12:02 AM

TECHNICAL REFERENCE

Series 06 Cartridge Cavities

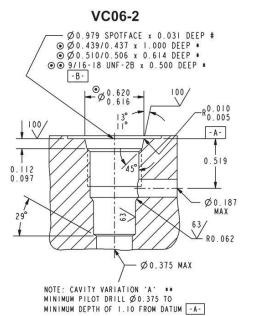
VC06-1





- UNLESS OTHERWISE SPECIFIED ON MACHINING DRAWING. - UNSPECIFIED TOLERANCES ARE ± 0.005 .

- UNSPECIFIED ANGULAR DIMENSIONS $\pm 3^{\circ}$.
- O THIS SURFACE IS A VALVE SEAT. IT MUST BE FREE OF NICKS AND TOOL MARKS.



VC06-2 NOTES:

- FEATURES (EXCEPT FOR PILOT DRILL AND CROSS DRILLS) CAN BE MACHINED SIMULTANEOUSLY USING HYDRAFORCE FORM TOOLS. CONSULT FACTORY.
- * DEPTHS ARE FROM DATUM -A-
- # UNLESS OTHERWISE SPECIFIED ON MACHINING DRAWING.
 UNSPECIFIED TOLERANCES ARE ±0.005.
- UNSPECIFIED ANGULAR DIMENSIONS $\pm 3^\circ$
- •• FEATURES OF VARIATION 'A' ARE ONLY REQUIRED IF NOTED ON A SPECIFIC PRODUCT CATALOG PAGE.